ORCID: https://orcid.org/

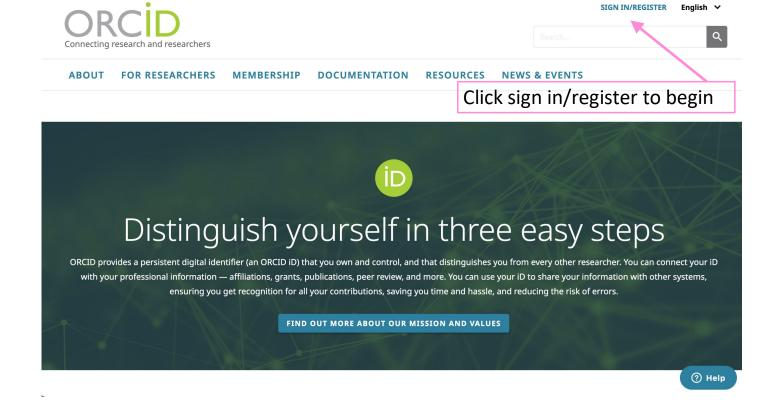
Your ORCID registration number is a unique identifier that tracks researcher's employment, education and contributions, including papers, funding, review activity, etc. It is an essential component of open science and will help us and our funders track progress and disseminate materials

At the very least we would like to make sure your ORCID account has the minimum up-to-date:

- 1. Name
- 2. Current employment and associations
- Country
- 4. Keywords
- Link to <u>Agency</u>, <u>Directionality and Function website</u> (https://www.biologicalpurpose.org) and personal website
- 6. Funding
- Publications from this project or related*
- 8. Education *

To begin, click sign in/register

ORCID: https://orcid.org/



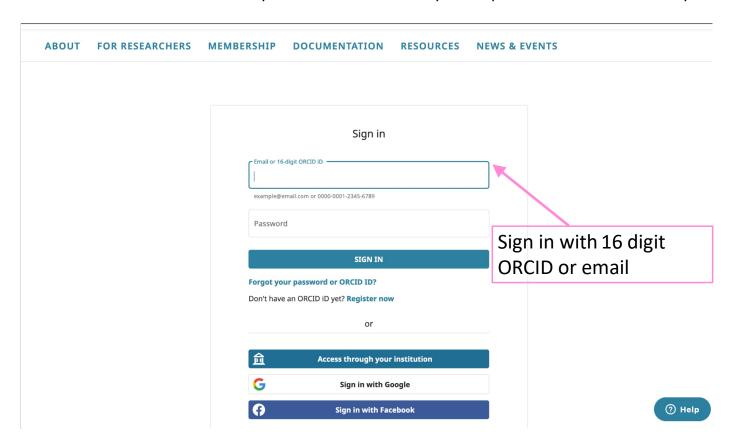
^{*}instructions not included as they follow similar methods to those above

Sign in with 16 digit ORCID or email

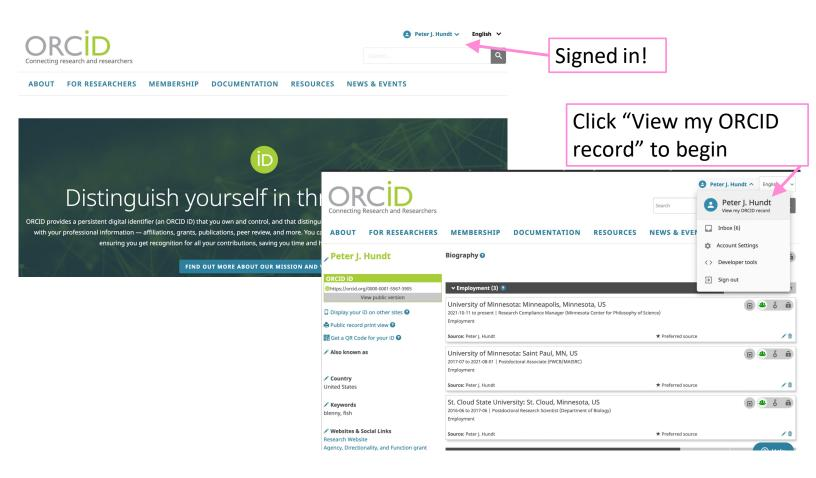
Or

Create new account through your institution, Google or Facebook¹ Or Recover password

¹Please only make a new account if you are positive one doesn't already exist

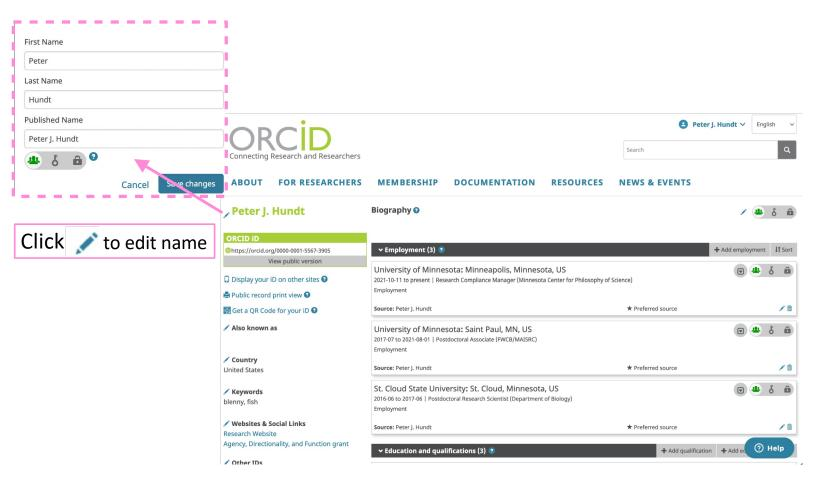


Once signed in the header should look different. Click on your name pulldown menu to access clickable link to "View my ORCID record"



1. Name

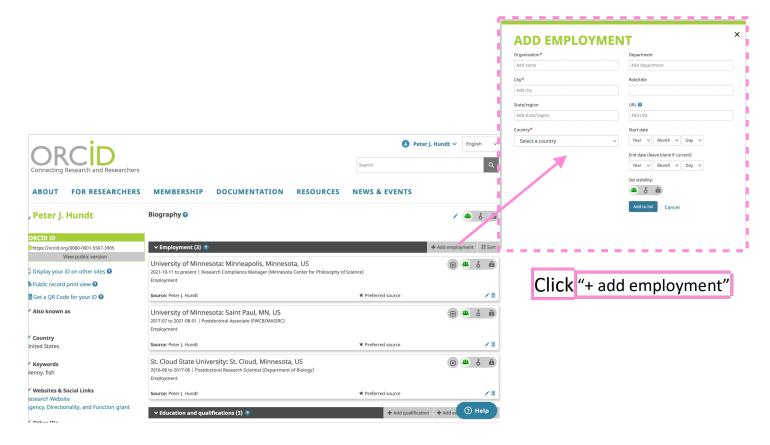
Click the pencil icon by name panel. Your "Published Name" will be displayed



2. Employment


Click "+ add employment"

At the very least enter your most current employment



3. Country4. Keywords

Personalize your ORCID account with country of residence, keywords related to your interests, and link to websites and social websites. Link to <u>Agency, Directionality and Function website</u> (https://www.biologicalpurpose.org)



5. Websites

Be sure to include a link to the main page of https://www.biologicalpurpose.org/ or your specific cluster/personal page

First click on pencil icon Then add new entry

